

# RETICLE MANUAL AHMR1 SFP MOA


W W W . A T H L O N O P T I C S . C O M



### The ATHLON® AHMR1 SFP MOA Reticle

AHMR1 SFP MOA reticle has a large 20 moa- span center and 2moa increment hash marks, which help you quickly lock in your target and set holdover positions. The large center with a 2 moa center cross and 2 moa increment hash marks extended to 10 moa at each direction on both vertical and horizontal lines helps shooters quickly locate the target and lock it on the center within a blink of an eye. The cross lines provide accurate elevation holdovers all the way up to 30 moa with 2 moa increments.

**Application:** Precision Mid Range Shooting for both Tactical and Hunting





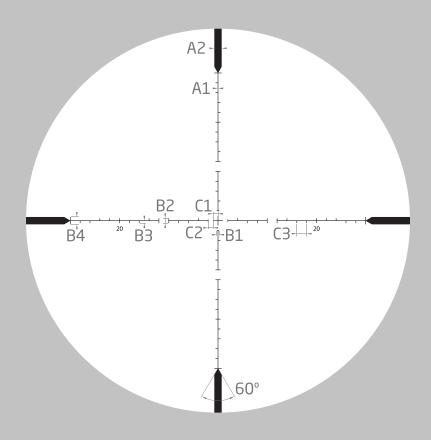
### **Reticle Subtensions**

The AHMR1 SFP MOA reticle is based on the minute of angle, a unit of angular measurement, usually shortened to moa. A "moa" is defined as "one minute of an angle". As a full circle has 360 degrees, and each degree is composed of 60 minutes (60'). thus there are 360 (degrees) x 60 (minutes) = 21,600 minutes in a circle. Since there are 360 degree in a circle, we can get 360 degree/21600 minutes=0.016667°/minute. If the target is 100 yards ( 3600 inches) away, we can use a formula, 3600\*TAN(RADI-ANS(.016667)), to get 1.047 inches which means 1 moa equals to 1.047 inches at 100 yards. Many people just round up the 1.047 inches to 1 inch @100 yards. If you are using metric system, formula 100000mm\*TAN(RADIANS(.01667)) gets you that 1 moa equals to 29.1mm @100 meters.

The AHMR1 SFP MOA reticle is located at the second plane which stays in between erector tube and ocular lens. The size or the appearance of a second focal plane reticle does not change when you try to zoom in or zoom out, however the relative ratio between reticle and your target changes all the time because your target appears bigger or smaller when the magnification changes.

The subtensions of a second focal plain reticle and ranging capability are only accurate at certain magnification and due to this nature, the subtensions of the reticle are only valid at 15x for both 4-20, and 6-30 scopes.

# Example



AHMR1 SFP MOA	A1	AZ	В1	B2	В3	В4	C1	C2	С3
SUBTENSIONS IN MOA	0.12	1.5	0.5	1	0.5	1.5	1	1	2



### **Distance Ranging**

Height of Target (Inches)  $\times$  100

MOA Reading on Reticle

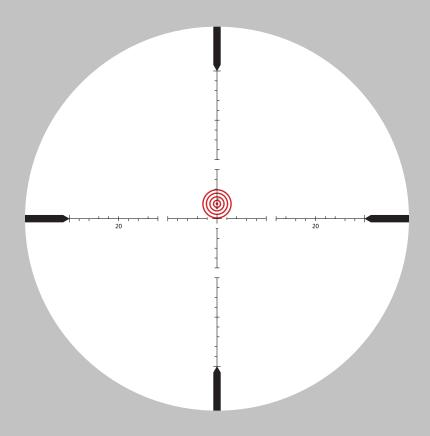
Height of Target (CM)  $\times$  34.4

MOA Reading on Reticle

= Distance to Target (Meters)

As the height of target and moa reading on the reticle are two key variables in this equation, you have to get an accurate value for those two as much as possible. First all you want to put your rifle on a steady rest so you can get an accurate reading of the target height on the reticle. If needed using the smallest measurement on the reticle to get the most accurate readings. Second use your best knowledge on the height of the target, such as 72 inch high fence or 45 inch shoulder high of white tail deer, to give a value of the target height. Once you got the reading on reticle and your estimate of the target height, you can just simply use above equations to calculate the distance to your target.

# Example



Reading a 3-foot target (36 inches) at 6 moas gives 600 yards

$$\frac{36 \text{ inches } \times 100}{6 \text{ moas}} = 600 \text{ yards}$$



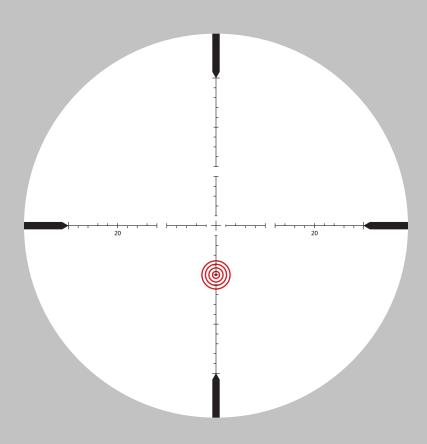
### **Holdover For Compensating Bullet Drop**

To be able to use the elevation holdovers effectively, you have to know the distance to your target and bullet trajectory (bullet drop in inches or moas). Since many bullet ballistic charts highlight bullet drops in inches and 1moa equals to 1.047 (rounded up to 1 inch) at 100 yards, 2 inches at 200 yards, and 10 inches at 1000 yards, etc, we can use those to calculate the holdover position in moa on this reticle.

For example, under no wind condition, if you knew your target is at 600 yards and your ammo has a 60 inch bullet drop at that distance, you want to use 10 moa holdover point. Here is how you got the 10 moa: since 1 moa equals to 1 inch  $\times$  6 =6 inches at 600 yards, and then 10 moas equal to 10  $\times$  6 inches =60 inches at 600 yards, you want to hold the 10 moa drop point to compensate the 60 inch bullet drop.

To achieve ultimate precision, it is always a better idea to develop your own D.O.P.E (Data of Previous Engagement )chart so that you can refer back to it for specific bullet drop compensation under different ambient environment and weather condition.

## Example



10 moa / 60 inch holdover for a target at 600 yards out. No wind.

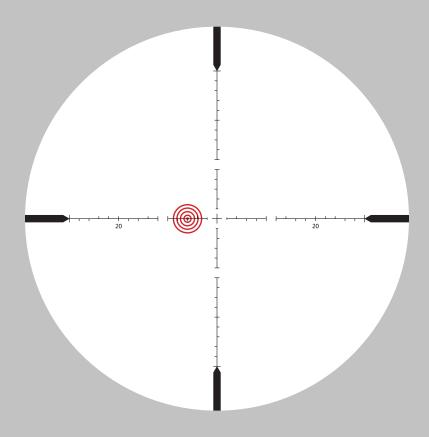


### **Holdover for Wind Correction and Moving Target**

The AHMR1 SFP MOA reticle again has 2 moa markings increment both vertically and horizontally from the 2 moa center cross which can help you set your holdover positions to compensate wind correction and hold the lead for a moving target.

The flying time of a bullet, the velocity and direction of the wind and the "slippery-ness" of the bullet expressed in BC (Ballistic Coefficient) determine your holdover for wind correction. Once again you have to understand the impact of those three factors on your bullet's flying path in terms of inches or moas and calculate how much holdover you have to hold, and then finding the corresponding holdover position on the reticle is a much easier task to accomplish.

# **Example**



6 moa wind correction for 10 mph wind from right to left at 600 yards

Elevation turret has been dialed up to compensate bullet drop, just simply use the center horizontal cross line to holdover for wind correction.



### Use visual cross point for wind correction and bullet drop

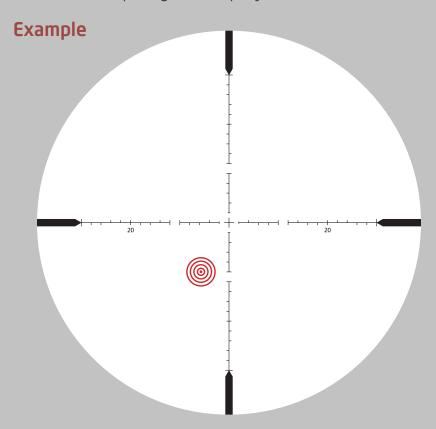
As an alternative, you can use a visual cross point formed by horizontal and vertical hash mark to holdover for both wind correction and bullet drop.

# Example

Use 10 moa for 60 inch bullet drop for a target at 600 yards, 6 moa wind correction for 10 mph wind from right to left.

### Hold lead correction for a moving target

Distance to your target, moving speed of your target, bullet flying time, wind direction are the key factors that determine how much holdover you need to hold for a moving target. As a rule of thumb, you always hold the lead for the net distance of your target moved ( add or subtract holdover for wind correction) during the time span your bullet traveled.



5.9 moa lead holdover for a moving target traveling at 2 mph from left to right at 600 yards. Bullet flight time is 1 second during which the target traveled 2.94 feet. No wind.



### THE ATHLON GOLD MEDAL LIFETIME WARRANTY\*

Your Athlon product is not only warranted to be free of defects in materials and workmanship for the lifetime of the product. Athlon will also repair or replace, at no charge to you, your product if you should damage it through normal use. No receipt is needed, no registration is required. This is a commitment that Athlon Optics will be the best product you can buy for your money.



<sup>\*</sup>This warranty does not cover damages caused by deliberate damage, misuse, theft or maintenance provided by someone other than the Athlon Authorized Service Department.





# 14308 W 96TH TERRACE LENEXA, KS 66215



CONTACT@ATHLONOPTICS.COM



TOLL FREE: 1-855-913-5678



WWW.ATHLONOPTICS.COM